Annual Meeting of the Board of Directors



November 15, 2019 8:30 to 11:00 am Hypertherm, 71 Heater Road, Lebanon, NH

Annual Meeting of the Board of Directors



Executive Director's Annual Report



Our Mission

To improve the health of Upper Valley residents through shared public health initiatives and services within a network of community

stakeholders.



Collaboration. Education. Advocacy.



Our People

- Partners
 - Mailing list of nearly 200 people
 - 40 Organizational Partners
- Advisory Council (Strategic Planning Comm.)
 - 15 Members across 15 Sectors
- Board of Directors





Our People

- Multi-Agency Staff Team
 - PHC
 - Volunteers, Fellows, & Interns (oh, my!): Valentina Sedlacek, Bryan Gustafson, Io Jones, Claire Thomas
 - More coming....
 - Dartmouth Hitchcock Community Health
 - Barbara Farnsworth, Angie LeDuc, Hilary Schuler, Bridget Aliaga, Steve Yannuzzi
 - Vermont Department of Health, WRJ
 - Rudy Fedrizzi, Wendy Walsh, Claudia Marieb, Jan Eberly, Heather Rigney



We Thank Our Contributors

- Major Donors (\$2,000 or more)
 - Barrette Family Fund of the NH Charitable Foundation
 - The Jack and Dorothy Byrne Foundation
 - Couch Family Foundation
 - Dartmouth-Hitchcock
 - Hypertherm HOPE Foundation
 - Mascoma Savings Bank Foundation
 - Novo Nordisk
- NH Department of Health and Human Services
- Many individual contributors....



And a growing list of contributing municipalities...

New Hampshire towns of:

– Canaan

– Hanover

Orford

Dorchester

Lebanon

Piermont

Enfield

Lyme

Plainfield

Grantham

Orange

Vermont Towns of:

Chelsea

Norwich

- Washington

Corinth

Strafford

Windsor

Hartford

Thetford

Woodstock



Exploring Priority Health Concerns

- Release of 2019 Community Health Needs Assessment
 - Two open community forums
 - PHC Partner Meetings
 - Participating with area hospitals on CHIP development
- Planned Release of PHC's CHIP by December 2019

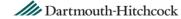
FY2019 Community Health Needs Assessment

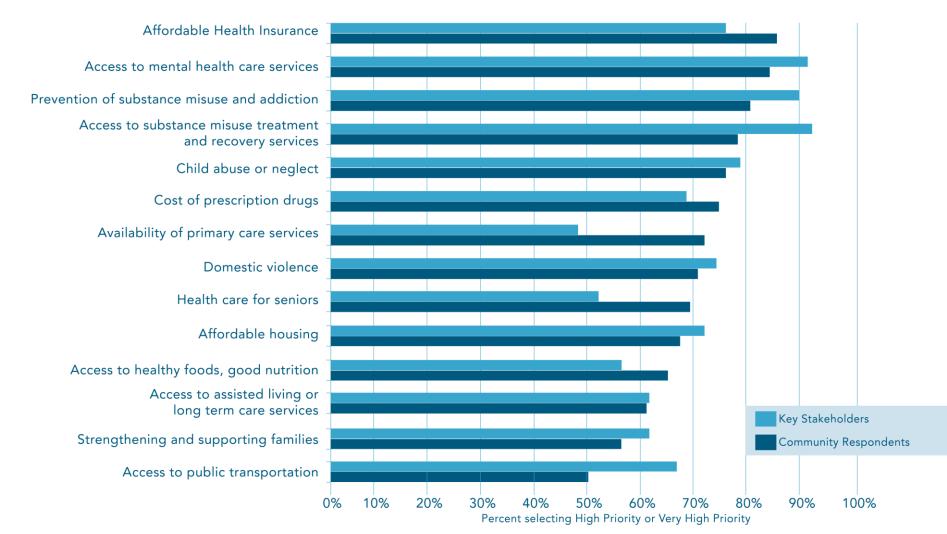












Access to Mental Health Care Services



Both key stakeholders and community respondents named Access to Mental Health Care the 2nd highest priority issue overall.



Community
respondents under
45 years of age
identified it as the
highest priority.



38% indicated difficulty accessing mental health care.

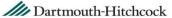
Of these respondents,

	Reported waiting time to get an appointment was too long
48.5%	
	Service I needed was not available in my area
32.8%	
	I could not afford to pay
31.8%	
	Service was not accepting new clients/patients
27.8%	
	Insurance deductible was too expensive
24.7%	









Compared to 2015 Behavioral Health Needs Survey Findings...

2015 FINDINGS	TREND
"In the past 12 months, was there any time when you needed services for yourself but did not get them" (31.6%)	+
TOP REASONS FOR NOT GETTING NEEDED MENTAL HEALT	H SERVICES
"Thought could handle problem without treatment" (32.6%)	N/A
"No openings could not get an appointment" (28.5%)	
"Health Insurance did not cover the service" (18.1%)	^
TYPE OF NEEDED MENTAL HEALTH SERVICES	
Individual therapy or counseling (59.1%)	N/A
Medication/assistance with managing prescriptions (22.8%)	N/A
Both mental health and substance abuse services (co-occurring) (18.5%)	N/A



Of top underserved populations, people in need of mental health care ranked #1 (62%)



Mental Health Services & Supports

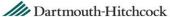
- Explored at August PHC Partner Meeting
- Accomplishments & Opportunities:
 - Tracy Street & Supportive Housing
 - WCBH & Bridges Housing Fund
 - Mobile Crisis Teams for NH
 - More peer support in EDs in VT
 - Expanding Police Social Worker Programs
 - Better referral networks
 - Listening Sessions
 - Addressing SDOH (food, dental care, etc.)

Substance Misuse and Addiction





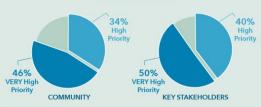


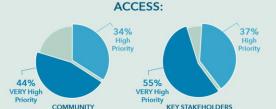


Prevention of substance misuse and addiction was ranked as the 3rd highest priority issue, identified by community survey and key stakeholders.

Access to substance misuse and recovery services was ranked as the 1st highest priority by key stakeholders, and the 4th highest priority by community respondents.

PREVENTION:





According to the Youth Risk Behavior Survey 2017, in our region,

Average of students reported using marijuana in the past 30 days

17.6%

Average of students reported using alcohol in the past 30 days

Of students believe their parents would not approve of them drinking alcohol

75%

Of students believe their peers think it is wrong for them to drink alcohol

Of students believe their peers think it is wrong for them to smoke marijuana

Compared to 2015...

The data isn't exactly comparable, but respondents continue to rank substance misuse as a high priority from 2015 to now.

% Ranked "Highest Priority"

Alcohol and Drug Misuse: Ranked #6 out of 12 topics

Community = 34.5% Key Stakeholders = 53.6%

Heroin & Misuse of Pain Meds: Ranked #4 out of 12 topics Community = 37.7% Key Stakeholders = 55.1%

"Similar findings were observed for respondents indicating difficulty accessing substance use services where nearly half of respondents (46%) who did receive substance use services in the prior 12 months also indicated difficulty in getting services they needed. Among those respondents who did not access substance use services in the prior 12 months, about 5% reported a need for services that they did not get.

[n= 557; Medicaid = 175]"

55%


- Behavioral Health Needs Assessment 2016

"...12% indicated they had difficulty getting substance use services they needed including about 21% of Medicaid eligible respondents."

- Behavioral Health Needs Assessment 2016

"Reported reasons for substance use service access difficulties are similar with the top reasons being "I was not ready to stop using alcohol or drugs", "I thought I could handle the problem without treatment", and "There were no openings or I could not get an appointment".

- Behavioral Health Needs Assessment 2016





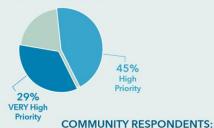
Substance Misuse & Addiction

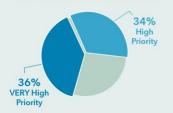
- Accomplishments & Opportunities:
 - Building Out The Doorway
 - Marijuana Working Group
 - Recovery Coaching
 - Community Coalitions Raising Awareness
 - Addressing SDOH (food, dental care, etc.)
 - Transitional Housing for Moms in Recovery
 - Drug Free Communities Support Grants (2)

Domestic Violence

Domestic violence was ranked as the 8th highest priority among community respondents and 6th highest priority among key stakeholders, with more than 70% of each group ranking this as a high or very high priority issue.

KEY STAKEHOLDERS:





According to the Upper Valley (NH) report of the 2017 Youth Risk Behavior Survey,



5.6% of students reported they had been physically forced to have unwanted sexual intercourse.



8.6% of students aged 18+ reported they had been physically forced to have unwanted sexual intercourse.

3.1% of students reported that their partner purposefully physically hurt them in the past year. 12.5% of students have reported being forced to perform unwanted sexual acts in the past year.

Vermont Network Against Domestic and Sexual Violence Vermont:









/// Dartmouth-Hitchcock

According to the NH Domestic Fatality Review Committee, 2014-2015 Biennial Report:

In 2014-2015, **27,233** people sought services for domestic violence, stalking and sexual assault from the state's 13 crisis centers.

The crisis centers report seeing increases in requests for shelter and transitional housing; hospital calls as the level of intensity in the violence has escalated; requests for accompaniment to court and requests for advocates at Child Advocacy Centers.

8,025 people filed domestic violence petitions at court
3,670 civil stalking petitions filed requesting protection from abuse
7,899 Criminal Bail Protective Orders issued





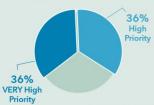
Gender-Based Violence

- Explored at September PHC Partner Meeting
- Accomplishments & Opportunities:
 - WISE & Prevention
 - WISE & Advocacy
 - Screening at all ages
 - Systemic barriers
 - Exploring how GBV affects access to health care & other services
 - Education for in-home care staff

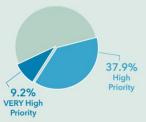
Availability of **Primary Care Services**

Availability of primary care services was ranked the 7th highest priority issue by community and key stakeholder responses.


COMMUNITY RESPONDENTS:



KEY STAKEHOLDERS:



2nd Highest Service Access Gap:



33% reported difficulty accessing primary care

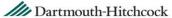
Of these respondents,

35.9%	Reported waiting time to get an appointment was too long
31.7%	Could not afford to pay
28.1%	Reported insurance deductible was too expensive
25.1%	Had no health insurance
18.6%	Indicated service needed was not available in their area









Compared to 2015 Community Health Needs Survey Findings...

2015 FINDINGS	TREND
Access to affordable health insurance/cost of prescription drugs ranked 3rd highest out of 10	
Access to primary health care ranked 9th highest out of 10	
35% percent of respondents indicated difficulty accessing primary care. Root causes (such as wait time, cost, distance) were not specified	→





Access to Primary Care

- Accomplishments & Opportunities
 - Dental Care
 - Moms in Recovery & Red Logan Dental Clinic
 - Mascoma Community Health Center & APD
 - Reducing ED visits for non-traumatic dental pain
 - Community Health Workers
 - Assessing & addressing SDOH barriers



Access to Vaccines



School-based flu vaccines

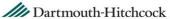
- 1,770 vaccines in 20 different schools (32% of enrolled)
- Led by Upper Valley Public Health Emergency Preparedness with help from Greater Sullivan Public Health EP, Hanover FD, Lebanon FD, DHMC, Valley Regional Hospital, Lake Sunapee VNA and Upper Valley Medical Reserve Corps.
- Community-based adult flu clinics
 - 5 clinics (Plainfield, Enfield, Canaan, Orford, South Royalton)
 - 1,260 vaccines
- Hepatitis A Vaccine Clinics
 - 192 people vaccinated over 11 clinics in NH
 - Vermont counts unknown

Healthcare for **Seniors**



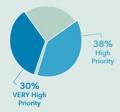






Healthcare for seniors was ranked as the 9th highest priority issue, identified by community survey and key stakeholders.

COMMUNITY RESPONDENTS:



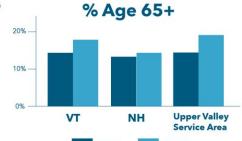
KEY STAKEHOLDER PERSPECTIVE:



Service Access Difficulty

6% self-reported difficulty accessing long term care (assisted living or nursing home)

5% self-reported difficulty accessing home health and hospice services



Population

Demographics:



The population in the Upper Valley service area is aging.



Compared to 2015... Health care for seniors is identified as a higher priority issue in 2018 than it was in 2015.

34%

of all respondents in 2015 indicated healthcare for seniors as a focus area of health improvement (ranked 11th out of 12 issues), though among respondents aged 65 and older it was selected as the 2nd most pressing health issue.

5.6%

of respondents in 2015 self-reported difficulty accessing long term care.



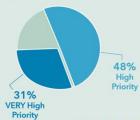
Healthcare & Supports for Seniors

- Explored at October PHC Partner Meeting
- Accomplishments & Opportunities
 - Aging in Community Quarterly Forum
 - For Community-Based Volunteer Groups
 - UV Community Nursing Project
 - Housing Option Discussions for Older Adults

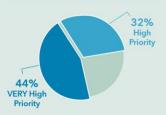
Child Abuse & Neglect

Child abuse and neglect was ranked as the 5th highest priority among community respondents and 4th highest priority among key stakeholders, with more than 75% of each group ranking this as a high or very high priority issue.

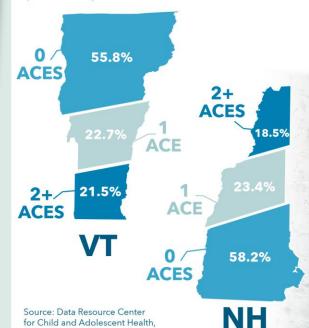
KEY STAKEHOLDERS:



COMMUNITY RESPONDENTS:



Has this child experienced one or more **Adverse Childhood Experiences**(ACES)?

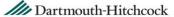


www.childhealthdata.org/browse









"While children from any family can experience abuse and neglect, there is a strong correlation between child maltreatment and factors such as substance abuse, domestic violence, mental health, and financial insecurity."

Source: How are Vermont's Young Children and Families? 2017
 Report. Building Bright Futures, citing Vermont Agency of HumanServices,
 Adoption and Foster Care Analysis and Reporting System. 2015 data





Strengthening Families

- Explored at June PHC Partner Meeting
- Accomplishments & Opportunities
 - Trauma Informed Care Training
 - Couch Family Foundation Focus Area
 - Early Screening & Supports
 - The Family Place & TLC Family Resource Center
 - Biannual School Summit (Fall 2020)
 - Childhood Lead Poisoning Prevention



Access to Summer Meals

- 5 days/week for 9 weeks
- 8,600 lunches to Lebanon children
- 9,990 meals to Hartford children



Partners and Funders:

- APD, Twin Pines Housing Trust, Lebanon Housing Authority, Lebanon School District, Hartford Community Coalition
- APD, Listen, Couch Family Foundation, Hypertherm HOPE Foundation, Mascoma Bank Foundation, Novo Nordisk



Exploring Health Equity



Racism of the Well-Intended

- May 2019
- 100 participants
- Hypertherm HOPE Foundation

Cultural Competency with Disability Training

- February 2019
- 30 participants





Crossing Silos



Building a Public Policy Capacity



Public Health & Regional Planning Commissions



Keys to the Upper Valley



Town Welfare & Town Service Officers Symposium



What are we planning for 2020?



2020 Goals

- Completing an Organizational Strategic Plan (2020 to 2023)
- Unveiling a new CHIP (2020 to 2022)
- Completing a Data Dashboard using Clear Impact


Annual Meeting of the Board of Directors




Business Meeting



The Public Health Hall of Fame Induction Ceremony









"The Public Health Council is a place where people share my goals, understand my challenges, and believe that together we can make a difference."

Thank you for joining us on this snowy day!